CYCLING IN KIVISTO T BITE FOR A BETTER LIFE

KIVISTÖ AREA FINLAND BIKE PARKING

Metropolia

Liro RISTOLA . Laura SCHWARTZBERG . Anni KUNNAS . Iris DEVAIS

Lei IIIIIIIIIIIIIIIIIIIIIIIIIII

THE SUMMARY

BIKE PARKING NOW

Observations & possibilities.

THE CHALLENGE

Where we need bike parking?

THE SAFETY & THE USERS

A bike for a better life.

THE CONCEPT

Context & urban connections.

PROJECT DEVELOPMENT

Sketches, mock-ups, 3D, logo.

FUTURE DEVELOPMENT

Signage, routes, budget.

$\bullet \bullet \bullet \bullet \bullet \bullet \bullet$



People lock their bike with a simple padlock and a key.



Materials too strong to break?

Easy tu cut and steal.

Product design Simple shapes Alu material: hygienic Easy to use

(weather?)



BIKE PARKING

Observations & possibilities



During the cycling tour, we have noticed that there was **no organization** in the city.

Indeed, the bikes are **dropped off** anywhere onto the **sign-posts** or in **improvised** parkings.

There is a need to have **reserved parks bikes** for cyclists in **strategic spots** and to create colourful **landmarks** near the parking bike, easy to find for people.

BIKE PARKING

Observations & possibilities

POSSIBILITIES

PROBLEMS

LACK OF SPACE NEXT TO THE STOPS.

BIKES ARE NOT ALLOWED TO TRANSPORT IN BUS AND TRAMS.

BIKES ARE ONLY **ALLOWED TO TRANSPORT IN SUBWAY AND TRAIN**, BUT ONLY A FEW RACKS PER VEHICLE.

THERE IS USUALLY AN **INSIDE** BICYCLE GARAGE IN THE APARTMENT BUILDINGS, BUT THERE MIGHT BE LACK OF OUTSIDE PARKING SPACE DURING THE MOST POPULAR CYCLING SEASON. NEAR BY THE **PUBLIC TRANPORTATIONS** (PEOPLE LIKE TO COMBINE PUBLIC TRANSPORTATION AND CYCLING)

> NEED OF EASILY **MOVABLE** PARKING SYSTEM

NEAR BY THE **EVENT AREAS** (SUCH AS FESTIVALS, CITY EVENTS, EXCHIBITIONS ETC.)

YARDS OF THE **RESIDENTIAL AREAS** AND SERVICES

THE SAFETY & THE USERS

Observations & possibilities

POSSIBILITIES

POSSIBILITIES

SAFETY

PARKING SHOULD BE ARRANGED IN A **GUARDED PLACE** OR SITUATED **VISIBLE** AND **CENTRAL**.

BRIGHT WHITE LIGHT PREVENTS CRIMES.

THE DIFFERENT USERS

NEED FOR A LONG- AND SHORT TERM PARKING.

DIFFERENT PARKING SOLUTIONS AS A **BIKE RACKS** AND **BIKE DEPOSIT BOXES**.



UNDERSTANDING THE USERS IN THE STREET



The jogger



The cyclist



The skateboarder



The dogwalker



The shoppers



The tourists



The mother & kids



The food breakers



The students



The workers



The disabled people



The picnic people



OUR SOLUTION CONTAINER PARKING

APPROPRIATE LIGHTING, FUNCTIONAL LOCKING SYSTEM AND CENTRAL LOCATION MAKES USING SAFE.

PAINTED IN BRIGHT COLOR AND LOGO SO IT'S EASY TO RECOGNIZE.

SITUATED IN A CAR PARKING LOT SO IT DOESN'T OCCUPY SPACE IN THE PAVEMENT. A FLEXIBLE OPTION AS IT IS MOVABLE TO THE PLACES WHERE MOSTLY NEEDED:

> BUS/TRAM STOPS TRAIN STATIONS SERVICES EVENT AREAS RESIDENTIAL AREAS ETC.

EASY TO USE IN WINTER TIME AS IT PROTECTS BICYCLES FROM SNOW AND RAIN.

> MAP AND PUBLIC TRANSPORTATION SCHEDULE SCREENS AS A EXTRA SERVICE.

POSSIBLE TO USE AS A SINGLE CONTAINER OR AS A MODULE, COMBINING MORE THAN ONE CONTAINER.

POSSIBLE TO EQUIP WITH A REGULAR BIKE RACKS OR SINGLE BIKE DEPOSIT BOXES OR BOTH OF THEM.


TRACKING SYSTEM THAT COOPERATES WITH THE ROUTEGUIDE OF HSL.

CONTAINER TRACKING MOBILE APLICATION.

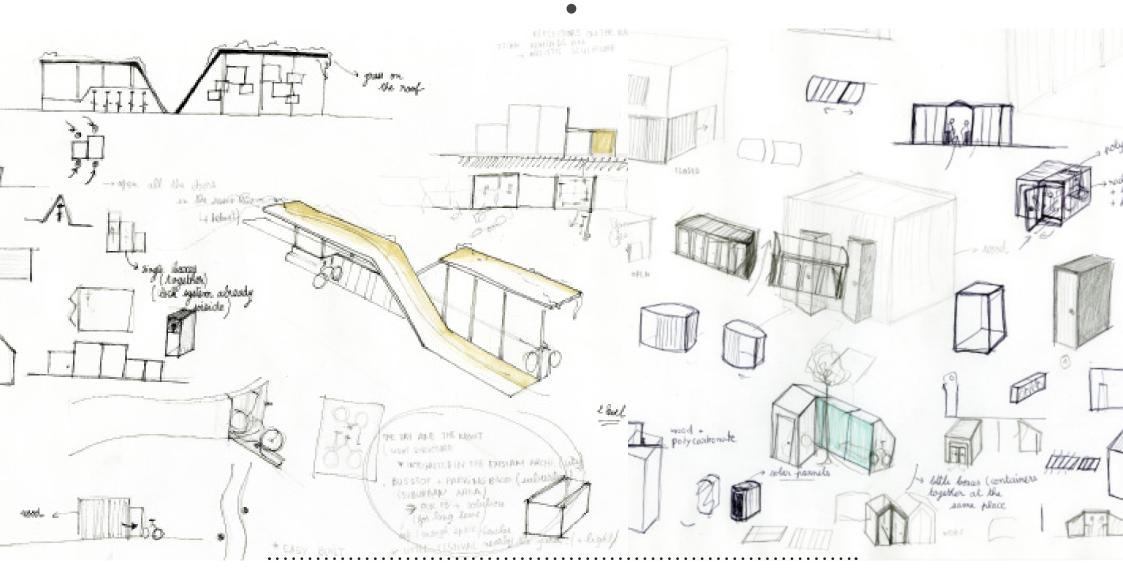
THE CONCEPT



THE CONCEPT DRAWINGS & IDEAS

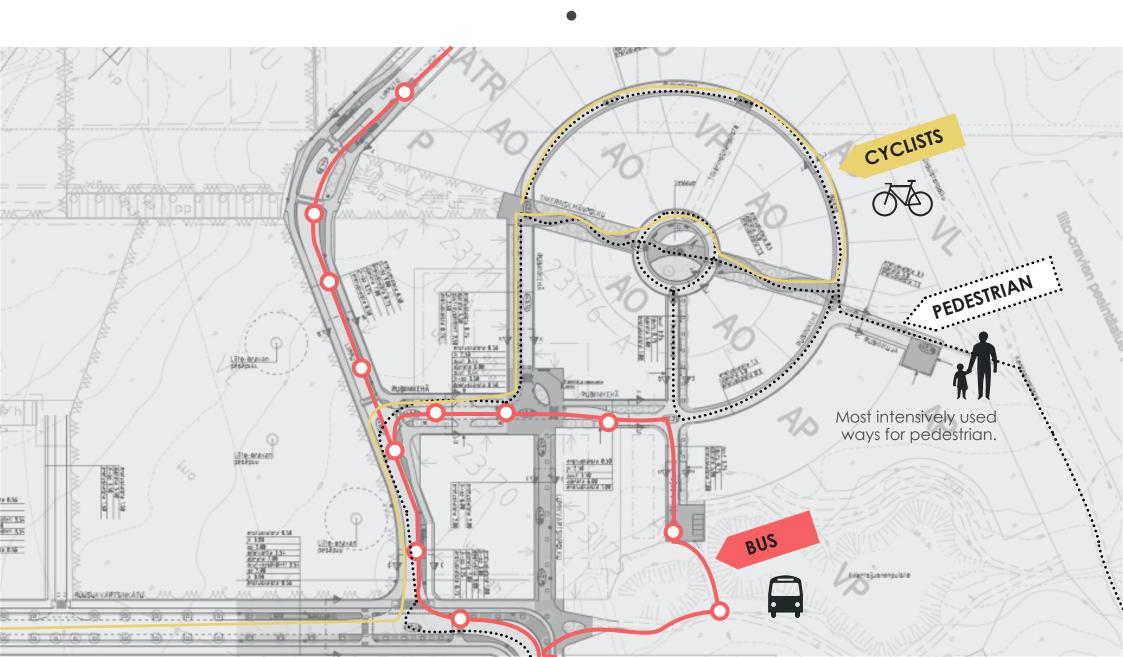


THE CONCEPT DRAWINGS & IDEAS










THE IMPLENTATION OF THE PROJECT



THE CONCEPT SITUATIONS



Near a forest road.

In a residential area.

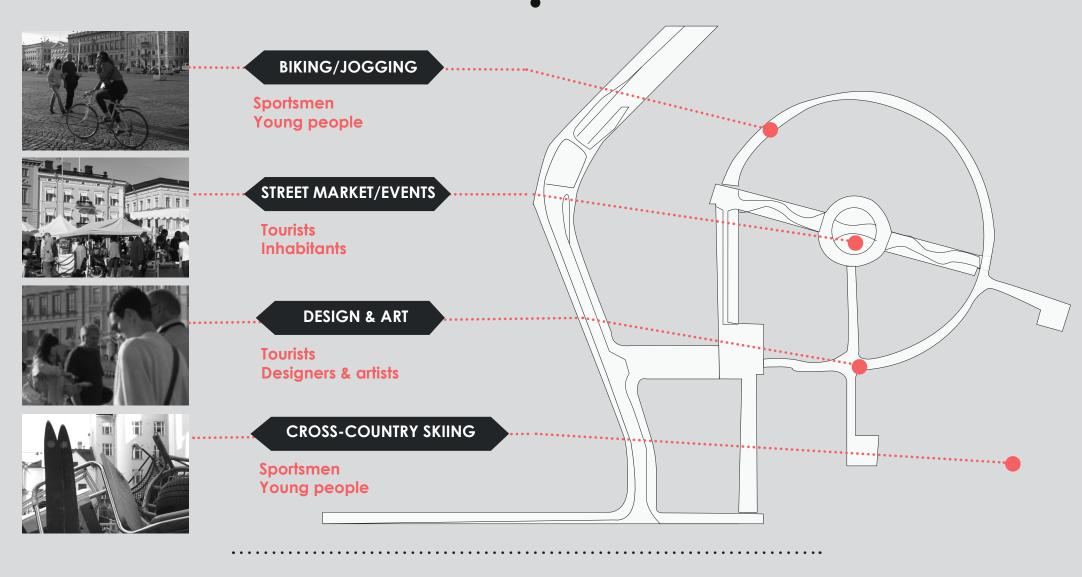
THE CONCEPT SITUATIONS



Near a train station.

And some others places, like under a bridge...

POTENTIAL **ACTIVITIES**





THE GRAPHIC LOGO DESIGN



=



THE GRAPHIC LOGO DESIGN



TIME TABLE

WEEK 38

Draw the shape of the structure. Decision of the materials and colors. Make sketches & perspectives of our parking bike.

WEEK 39

Determine precisely the lock system in the parking bike. Create pictograms for the different route in Kivistö. Photomontages of the structure and 3D mock-ups.

WEEK 40

3D or prototype Photomontages & illustration of the daytime (winter, spring...)

WEEK 41

Finalization of the project & lay-out of the presentation.

BIBLIOGRAPHY & REFERENCES

IMAGES

http://www.pinterest.com/pin/82824080619788101/ http://25.media.tumblr.com/tumblr_md0k41q6pW1r89buwo1_1280.jpg http://boomerreviews.com/10-great-solopreneur-jobs-for-baby-boomers/solopreneurdog-walker/ http://www.emcdda.europa.eu/topics/young-people http://www.woophy.com/forum/9_5517_1.html http://www.designboom.com

RESEARCH

http://vantaainnovation.fi/en/welcome-to-vantaa/

$\bullet \bullet \bullet \bullet \bullet \bullet \bullet$